

MICRO DIAPHRAGM GAS SAMPLING PUMPS



NMP 05 S

Concept

The Micro Diaphragm Gas Sampling Pumps from KNF are based on a simple principal - an elastic diaphragm, fixed on its edge, moves up and down its central point by means of an eccentric. In this way the medium is transferred using automatic valves.

The new range of KNF Micro Pumps is for the first time equipped with the patented stress-optimised structured diaphragm, resulting in a high pneumatic performance, a durable product and compact size. New, very efficient valves and sealing systems as well as the precise placement of the pump head are some of the other technical features we can offer.

For pump drive we provide a selection of dc motors with various levels of performance, durability and price.



NMP 09 M

Features

Uncontaminated flow

No contamination of the media due to oil-free operation

Maintenance-free

Compact size

due to structured diaphragm

High pneumatic performance because of structured diaphragm

High level of gas tightness thanks to the closed diaphragm surface and special sealing system

Low aerodynamic loss by means of a new valve system

Long product life

thanks to structured diaphragm

Ready for assembly

Can operate in any installed posi-

For the version with brushless motor the following also apply:

- no sparks
- safe and reliable constant use
- particularly long durability

DATA SHEET E004



NMP 015 B

Areas of use

KNF Micro Diaphragm Pumps are used frequently in the fields of analysis and medicine.

For instance as pumps for gas measurement, for example for sampling environmental conditions in the workplace, or for exhaust gas and smoke analysis or built into machines for measuring blood pressure.

As they are dc driven, the micro diaphragm pumps are suited for use in portable and stand-alone equipment.

PERFORMANCE DATA					
Туре	Delivery (I/min)	Vacuum (mbar absolute)	atm. Press.	Pressure (bar g)	Weight (g)
NMP 05 S (Standard dc motor, 5 V)	0.40	500		0.15	18.0
NMP 05 M (dc motor with iron-free rotor, 6 V)	0.40	500		0.15	19.5
NMP 05 L (dc motor with iron-free rotor, longlife)	0.45	500		0.25	27.0
NMP 05 B (brushless dc motor)	0.30	500		0.4	22.0
NMP 09 S (Standard dc motor)	0.75	550		0.15	19.5
NMP 09 M (dc motor with iron-free rotor)	0.85	500		0.15	22.5
NMP 09 L (dc motor with iron-free rotor, longlife)	0.85	500		0.25	29.5
NMP 09 B (brushless dc motor)	0.75	500		0.65	24.5
NMP 015 S (Standard dc motor)	1,4	400		0,9	44.0
NMP 015 M (dc motor with iron-free rotor)	1,6	400		0,9	65.0
NMP 015 L (dc motor with iron-free rotor, longlife)	1,4	400		0,9	47.0
NMP 015 B (brushless dc motor)	1.3	400		0,9	55.0

More information about dc motors you find inside.

NMP 05 S NMP 05 M

PERFORMANCE DATA

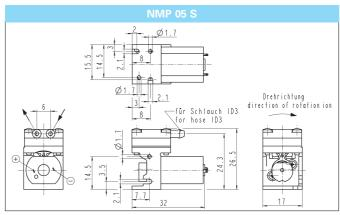
Type and Order No. ²⁾	DC Motor (V)	Delivery at atm. pressure (I/min) ¹⁾	Max. operating pressure (mbar)	Ultimate vacuum (mbar abs.)
NMP 05 S	3	0.25	±150	600
NMP 05 S	5	0.4	±150	500
NMP 05 M *	6	0.3	±150	500
NMP 05 M *	2.5	0.4	±150	550

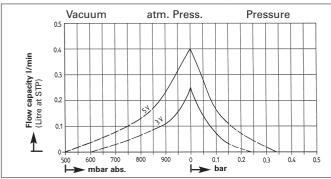
1) Litre at STP

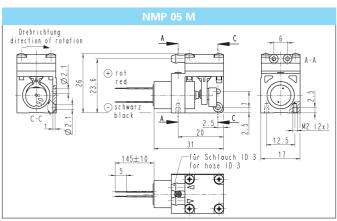
MODEL CODES AND MATERIALS

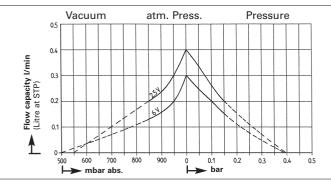
Pump head	head Diaphragm	
PPS	EPDM	EPDM

Dimensions 3) (mm)









NMP 05 L NMP 05 B

PERFORMANCE DATA

Type and Order No.2) DC Motor		Delivery at atm. pressure	Max. operating pressure	Ultimate vacuum	
	(V)	(I/min) ¹⁾	(mbar)	(mbar abs.)	
NMP 05 L *	6	0.45	±250	500	

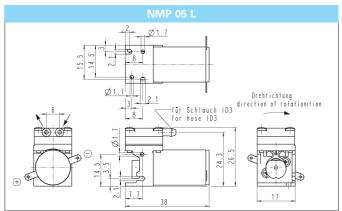
PERFORMANCE DATA (version with brushless dc motor)

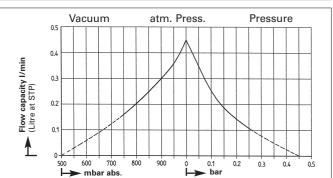
Type and Order No. ²⁾	DC Motor	Delivery at atm. pressure	Ultimate pressure	Ultimate vacuum
	(V)	(I/min) ¹⁾	(mbar)	(mbar abs.)
NMP 05 B *	6	0.3	400	500

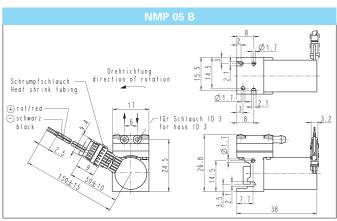
Caution! Incorrect lead connection will damage motor electronics!

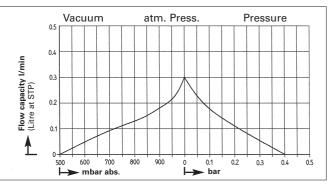
MODEL CODES AND MATERIALS

Pump head	Pump head Diaphragm	
PPS	EPDM	EPDM









^{*)} Correspond with the EC directive concerning electro-magnetical compatibility 2004/108/EC.

NMP 09 S NMP 09 M

PERFORMANCE DATA

Type and Order No. ²⁾	DC Motor (V)	Delivery at atm. pressure (I/min) ¹⁾	Max. operating pressure (mbar)	Ultimate vacuum (mbar abs.)
NMP 09 S	3	0.65	±150	550
NMP 09 S	5	0.75	±150	550
NMP 09 M *	6	0.8	±150	500
NMP 09 M *	2.5	0.85	±150	500

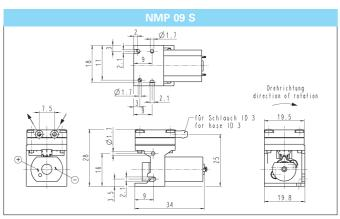
1) Litre at STP

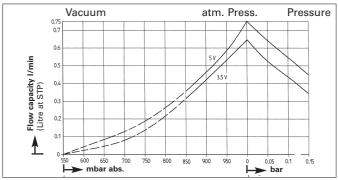
- *) Correspond with the EC directive concerning electro-magnetical compatibility 2004/108/EC.
- 21 "DRIVE OPTIONS" (DC Motor Version) and "MODEL CODE EASY ORDERING", see the next page.

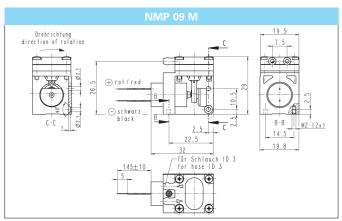
MODEL CODES AND MATERIALS

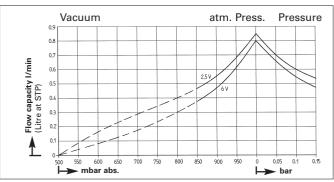
Pump head	Diaphragm	Valves
PPS	EPDM	EPDM

Dimensions 3) (mm)









NMP 09 L NMP 09 B

PERFORMANCE DATA

Type and Order No.20	rpe and DC Motor rder No.2)		Max. operating pressure	Ultimate vacuum	
	(V)	(I/min) ¹⁾	(mbar)	(mbar abs.)	
NMP 09 L *	6	0.85	±250	500	

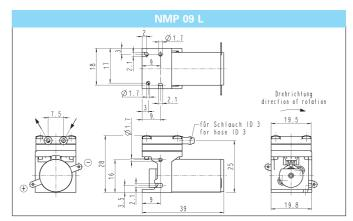
PERFORMANCE DATA (version with brushless dc motor)

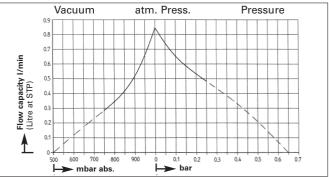
Type and Order No.20	DC Motor	Delivery at atm. pressure	Ultimate pressure	Ultimate vacuum	
	(V)	(I/min) ¹⁾	(mbar)	(mbar abs.)	
NMP 09 B *	6	0.75	650	500	

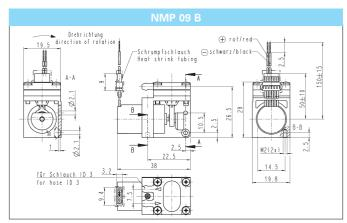
Caution! Incorrect lead connection will damage motor electronics!

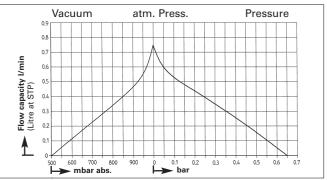
MODEL CODES AND MATERIALS

Pump head	Diaphragm	Valves	
PPS	EPDM	EPDM	









NMP 015 S NMP 015 M

PERFORMANCE DATA

Type and Order No.2)	Type and DC Motor Order No.20		Max. operating pressure	Ultimate vacuum	Ultimate pressure
	(V)	(I/min) 1)	(mbar)	(mbar abs.)	(bar g)
NMP 015 S	3.5	1.4	±200	400	0.9
NMP 015 S	6	1.4	±200	400	0.9
NMP 015 M *	6	1.5	±200	400	0.9
NMP 015 M *	12	1.6	±200	400	0.9

1) Litre at STP

- *) Correspond with the EC directive concerning electro-magnetical compatibility 2004/108/EC.
- $^{\rm 2l}$ "DRIVE OPTIONS" (DC Motor Version) and "MODEL CODE EASY ORDERING", see the next page.

MODEL CODES AND MATERIALS

Pump head	Diaphragm	Valves
PPS	EPDM	EPDM

NMP 015 L NMP 015 B

PERFORMANCE DATA

Type and Order No. ²⁾	DC Motor (V)	Delivery at atm. pressure (I/min) 1)	Max. operating pressure (mbar)	Ultimate vacuum (mbar abs.)	Ultimate pressure (bar g)
NMP 015 L *	3.5	1.3	±250	400	0.9
NMP 015 L *	6	1.4	±250	400	0.9

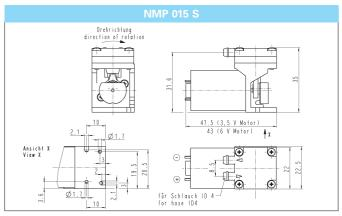
PERFORMANCE DATA (version with brushless dc motor)

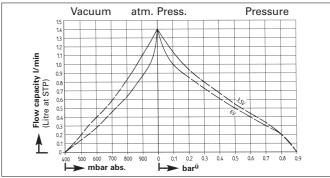
Type and Order No. ²⁾	DC Motor (V)	Delivery at atm. pressure (I/min) ¹⁾	Ultimate vacuum (mbar abs.)	Ultimate pressure (bar g)
NMP 015 B	6	1.3	400	0.9
NMP 015 B	12	1.3	400	0.9

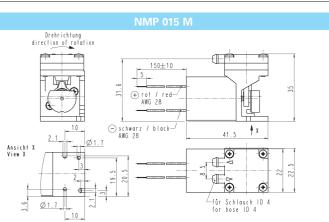
Caution! Incorrect lead connection will damage motor electronics!

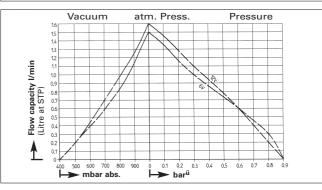
MODEL CODES AND MATERIALS

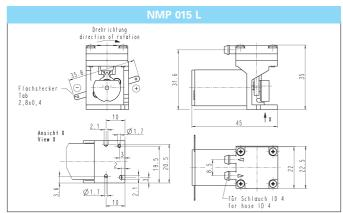
Pump head	Diaphragm	Valves
PPS	EPDM	EPDM

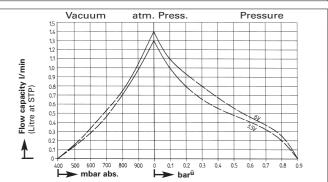


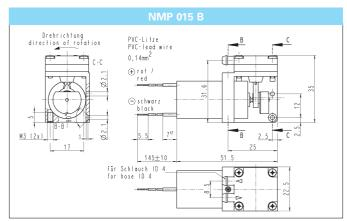


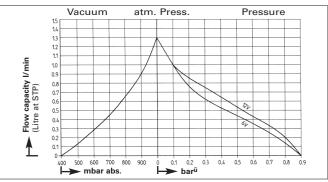













TECHNICAL INFORMATIONS

MICRO DIAPHRAGM GAS SAMPLING PUMPS WITH THE WORLD SMALLEST STRUCTURED DIAPHRAGM!



TECHNICAL DETAILS

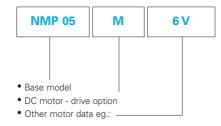
Maximum permissible gas and ambient temperatur: between +5°C and +40°C.

Motors with other voltages on request.

Hints on function and installation see back side.

MODEL CODE FOR EASY ORDERING

The model code is identical to the order number. It is made up as follows:



DRIVE OPTIONS

Our Micro Diaphragm Pumps are available with a choice of four different drive motors.

S - Standard

The pump is equipped with a standard do motor.

M - DC motor with iron-free rotor

The pump is equipped with a dc motor with an iron-free rotor. It provides a higher level of performance than the S version and is ideal for more demanding operations

L - DC motor with iron-free rotor

The pump is equipped with a dc motor which is based on the same technology as the **M** model but is even more robust and durable. This drive is ideal for higher operational.

B - brushless DC motor

The pump is equipped with a brushless electronically commutated dc motor (electronics integrated in motor). The motor runs vibration and spark free, almost silently, is very dynamic and extremely durable. This model can be used permanently at all pressure levels.

The models **M**, **L** and **B** pass the EU guideline **2004/108/EC** (without NMP 015 B).

In our extensive program you are sure to find the pump you need for your particular application.

KNF - the competent partner for vacuum and compressor technology. Especially for unusual problems. Call us and talk to our application engineers.

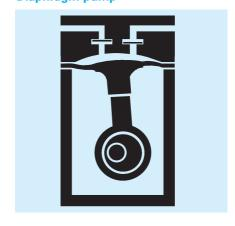


HINTS ON FUNCTION AND INSTALLATION

FUNCTION OF KNF MICRO DIAPHRAGM GAS SAMPLING PUMPS

An elastic diaphragm is moved up and down by an eccentric (see illustration). On the down-stroke it draws the air or gas being handled through the inlet valve. On the up-stroke the diaphragm forces the medium through the exhaust valve and out of the head. The compression chamber is hermetically separated from the drive mechanism by the diaphragm. The pumps transfer, evacuate and compress completely oil-free.

Diaphragm pump



HINTS ON INSTALLATION AND OPERATION

- Range of use: Transfering air and gases at temperatures between + 5 °C and + 40 °C.
- Please check the compatibility of the materials of the pump head, diaphragm and valves with the medium.
- The KNF product line contains pumps suitable for pumping aggressive gases and vapors - please contact us.
- Permissible ambient temperature: beetween + 5 °C and + 40 °C.
- The standard pumps are not suitable for use in areas where there is a risk of explosion. In these cases there are other products in the KNF program please ask us for details.
- The pumps are not designed to start against pressure or vacuum; when a pump is switched on the pressure in the suction and pressure lines must be atmospheric. Pumps that start against pressure or vacuum are available on request.
- To prevent the maximum operating pressure being exceeded, restriction or regulation of the air flow should only be carried out in the suction line.
- For the version with brushless motor the following also apply: Caution! Incorrect lead connection will damage motor electronics!

- Components connected to the pump must be designed to withstand the pneumatic performance of the pump.
- Fit the pump at the highest point in the system, so that condensate cannot collect in the head of the pump that prolongs working-life.

If you have any questions, please call our application engineers (see below for contact telephone number).

KNF Neuberger GmbH Diaphragm Pumps + Systems

Alter Weg 3 D 79112 Freiburg Tel. ++49 (0)7664/5909-0 Fax ++49 (0)7664/5909-99 E-mail: info@knf.de www.knf.de

Benelux Netherlands

KNF Verder B.V. NL-3451 GG Vleuten Tel. +31 30 677 92 40 info@knf-verder.nl www.knf-verder.nl

Benelux Belgium and Luxemburg

KNF Verder N.V. B-2630 Aartselaar Tel. +32 3 871 96 24 info@knf.be www.knf.be

China

KNF Technology (Shanghai) Co., Ltd. Shanghai 201203 Tel. +86 21 5109 9695 info@knf.com.cn www.knf.com.cn

France, Marocco, Tunisia, Algeria

KNF Neuberger SAS F-68128 Village-Neuf Tel. +33 389 70 35 00 info@knf.fr www.knf.fr

UK

KNF Neuberger U.K., Ltd. Witney, Oxfordshire OX28 4FA Tel. +44 1993 77 83 73 info@knf.co.uk

India

KNF Pumps + Systems (India) Pvt. Ltd. Hinjewadi, Pune 411 057 Tel. +91 20 640 13 923 +91 20 640 08 923 info@knfpumps.in www.knfpumps.in

Italy

KNF ITALIA S.r.I. I-20063 Cernusco s. Naviglio MI Tel. +39 02 272 03 860 info@knf.it www.knf.it

Japan

KNF Japan Co.Ltd. Tokyo 104-0033 Tel. +81 3 3551 793' info@knf.co.jp

Korea

KNF Neuberger Ltd. 135-502, Seoul Tel. +82 2 959 0255 knf@knfkorea.com

Sweden, Finland, Denmark, Norway

KNF Neuberger AB SE-11743 Stockholm Tel. +46 8 744 51 13 info@knf.se www.knf.se

Switzerland

KNF Neuberger AG CH-8362 Balterswil Tel. +41 71 973 99 30 knf@knf.ch

Taiwan

KNF Neuberger Ltd.
Taipei City, 11490
Tel. +886 2 2794 1011
knftwn@knftwn.com.tw

USA, Canada

KNF Neuberger, Inc.
Trenton, New Jersey 08691-1810
Tel. +1 609 890 8600
knfusa@knf.com

Latin America

Tel. +1 609 649 1010 gb@knf.com www.knf.com/es